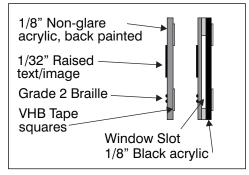
### Series 100 Traditional


Features:

- Raised tactile acrylic letters
- Raised Raster<sup>™</sup> Braille in Grade 2 or California
- 1/8" Thick back painted acrylic
- Outdoor durable
- Custom shapes
- · Economical and vandal resistant





Window shown with red backplate







Standard Size	1/8" Thick	1/4" Thick	Window Sign*
Size	Each	Each	Each
4x4			
4x8			
6x6			
6x8			
8x6			
7x7			
6x9			
8x8			
9x9			
8x10			
10x10			
12x12			
12x18			

#### Custom Size (1/8" non-window signs)

HxW	Each Sign
1-16	
16-24	
25-32	
33-47	
48-63	
64-200	
201+	

\*All Pricing subject to terms and conditions on page 8.



# Series 200 Solid Aluminum

Features:

- Raised tactile acrylic letters
- Raised Raster<sup>™</sup> Braille in Grade 2 or California
- 1/8" Thick solid brushed aluminum panel
- Outdoor durable
- Custom Shapes
- Economical and vandal resistant

1/8" Non-glare acrylic, back painted	
1/32" Raised	
Grade 2 Braille	
VHB Tape squares	



Standard Size			
Size	Each		
4x4			
4x8			
6x6			
6x8			
8x6			
7x7			
6x9			
8x8			
9x9			
8x10			
10x10			
12x12			
12x18			

2023 Distributor Price List





# RESTROOM JUDE LEGAL



CUSTOM WORDING

Add \$12 for Insert Window

### Series 300 Brushed Metal

Features:

- Raised tactile acrylic letters
- Raised Raster<sup>™</sup> Braille in Grade 2 or California
- 1/8" Thick brushed aluminum composite
- Outdoor durable
- Custom shapes
- Economical and vandal resistant
- Solid brushed aluminum available

1/8" Brushed Aluminum Composite
1/32" Raised
Grade 2 Braille
VHB Tape

Size	Each
4x4	
4x8	
6x6	
6x8	
8x6	
7x7	
6x9	
8x8	
9x9	
8x10	
10x10	
12x12	
12x18	

Standard Size

#### Custom Size Pricing

Same as Series 100 in 1/8" thick

\*All Pricing subject to terms and conditions on page 8.

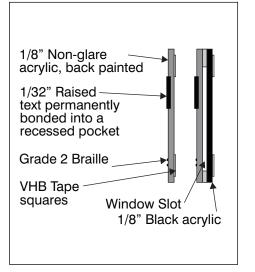
502.968.8759




#### **Series** Inlay

Features:

- Raised tactile acrylic letters that are machine fit into the back panel. These signs are designed for high vandal areas such as jails, correctional schools, & high traffic public areas.
- Raised Raster<sup>™</sup> Braille in Grade 2 or California
- 1/8" Thick back painted acrylic
- Outdoor durable
- Custom shapes
- Economical and highly vandal resistant





Window shown with red backplate



Shown with woodgrain accent

#### 2023 Distributor Price List



Standard Size	1/8" Thick	1/4" Thick	Window Sign*
Size	Each	Each	Each
4x4			
4x8			
6x6			
6x8			
8x6			
7x7			
6x9			
8x8			
9x9			
8x10			
10x10			
12x12			
12x18			

#### Custom Size (1/8" non-window signs)

HxW	Each Sign
1-16	
16-24	
25-32	
33-47	
48-63	
64-200	
201+	

\*All Pricing subject to terms and conditions on page 8.

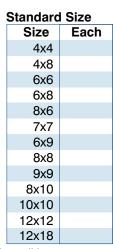


#### Series 400 Contemporary Glass

Features:

- Raised tactile acrylic letters
- Raised Raster<sup>™</sup> Braille in Grade 2 or California
- 1/8" Thick back painted acrylic stan
- 1/4" Green edge acrylic backer panel with printed design
- Custom shapes
- Vandal resistant

1/4" Green-edge acrylic, back printed (not actually glass)	
1/8" Non-glare acrylic, back painted	
1/32" Raised	
Grade 2 Braille	
VHB Tape squares	





\*All Pricing subject to terms and conditions on page 8.



Green Edge Gloss Shown. Everything ADA compliant except the gloss finish.



#### Series 500 Floating Glass

Features:

- Raised tactile acrylic letters
- Raised Raster<sup>™</sup> Braille in Grade 2 or California
- 1/8" Thick brushed aluminum composite backer
- 1/4" Acrylic sign panel, your choice or green edge gloss or frost
- 1/2" Dia. Stainless Steel Standoffs
- · Custom shapes

1/2" Dia. Stainless Steel Standoffs Text is raised 1/32" 1/8" Brushed Aluminum Compo 1/4" P.95 frosted or Green Edge ~ Acrylic	K 	▲	K MALL MALL	
Domed Grade 2 or California Braille			~	

#### Standard Signs

•	
Size & Type	Each
5x6 Small Room	
8x9 Room Sign	
8x9 Window	
8x9 Restroom	
8x11 Directional	

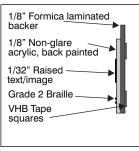
\*All Pricing subject to terms and conditions on page 8.



## Series 600 Corporate Office

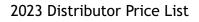
Features:

- Raised tactile acrylic letters
- Raised Raster<sup>™</sup> Braille in Grade 2 or California
- 1/8" Thick back painted acrylic sign
- Acrylic backer panel with Formica laminate
- Custom Shapes
- Vandal resistant
- Chemetal<sup>™</sup> & Formica<sup>™</sup> available





- Brushed Aluminum
- •Wilsonart Biltmore Cherry 7924K-07
- Wilsonart Fusion Maple 7909-60
- Wilsonart Shaker Cherry 7935K-07
- \*All Pricing subject to terms and conditions on page 8.





237

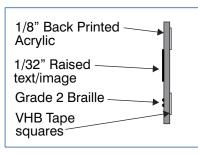
**EXECUTIVE** 



### Series 700 Full Color

Features:

- · Raised tactile acrylic letters
- Raised Raster™ Braille in Grade 2 or California
- 1/8" Thick acrylic full color second surface print
- Outdoor durableCustom shapes
- · Economical and vandal resistant



ę	Standard Size	F	Raised Text & Braille
t	Size	Each	Each
	4x4		
	4x8		
	6x6		
	6x8		
	8x6		
	7x7		
	6x9		
	8x8		
	9x9		
	8x10		
	10x10		
	12x12		
	12x18		

Without

\*All Pricing subject to terms and conditions on page 8.



www.cornerstonesign.com 502.968.8759

### Series 800 Curved Frame

Features:

- Raised tactile acrylic letters
- Raised Raster<sup>™</sup> Braille in Grade 2 or California
- Aluminum frame w/ 2 screw holes
- Clear lens (customer supplies paper insert)
- Black or gray endcaps
- Vandal resistant
- Curves from left to right unless noted
- Actual widths are within 1/4" less than shown below

Standard Size HxW	Frame and Clear ADA Lens	Frame and Lens Only	
Size	Each	Each	
4x4.25			
4x8			Aluminum Curved Frame
6x6			Black End Caps ——
6x8			Black End Cape
8x6			Sign Insert ——
8x8			Satin Silver, or Black ——
10x8			

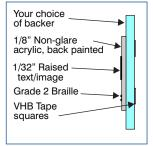
\*All Pricing subject to terms and conditions on page 8.



#### Series 900 Backer Panel

Features:

- · Raised tactile acrylic letters
- Raised Raster™ Braille in Grade 2 or California
- 1/8" Thick back painted acrylic
- Acrylic backer panel can be up to 1/2" larger than sign panel size
- Outdoor durable 
  Custom Shapes
- Economical and vandal resistant
- Chemetal<sup>™</sup> & Formica<sup>™</sup> available



Standard Size	1/8" Painted Acrylic or Brushed Aluminum Backer	1/4" Green Edge Acrylic Backer
Size	Each	Each
4x4		
4x8		
6x6		
6x8		
8x6		
7x7		
6x9		
8x8		
9x9		
8x10		
10x10		
12x12		
12x18		





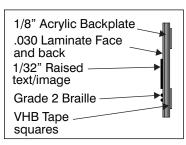
#### 2023 Distributor Price List

### Series 1000 Formica Laminate

2023 Distributor Price List

Features:

- · Raised tactile acrylic letters
- Raised Raster<sup>™</sup> Braille in Grade 2 or California
- Formica or Wilsonart Laminate
- Custom Shapes
- Windows available upon quote
- VHB Tape on back





Shown with optional backer

A LO ANDERESTROOM	The second	ti is. Men
	ELECTRICA MEN Shown with optional base	
Stock Laminates*		

Standard Size	1/8" Thick	1/4" Thick
Size	Each	Each
4x4		
4x8		
6x6		
6x8		
8x6		
7x7		
6x9		
8x8		
9x9		
8x10		
10x10		
12x12		
12x18		

#### Custom Size (1/8" thick signs)

HxW	Each Sign
1-24	
25-32	
33-47	
48-63	
64-200	
201+	

\*All Pricing subject to terms and conditions on page 8.



\*Non-Stock laminates are subject to a **\$100 fee** per order, per color. We have to order in full sheets and we are subject to minimum order fee from our laminate distributor. Metal laminates, or ChemMetal is not included in the price chart. Formica or Wilson Art laminates are priced the same.

Wilsonart Shaker

Cherry 7935K-07

Wilsonart Fusion

Maple 7909-60

Wilsonart Biltmore

Cherry 7924K-07

#### **Completely Custom!**



www.cornerstonesign.com 502.968.8759

#### Terms and Conditions

Terms: 50% Deposit, balance due when we ship.

- · Pay by check
- Pay by on-line secure link we send you.
- Pay by credit card (3% added for transactions over \$500)

#### Prices based on:

- · Single standard color background & single standard color raised letter color.
- · Customer to provide .pdf .ai .eps or .cdr file of each sign with fonts converted to paths.
- · Cornerstone provides the Braille conversion

Orders under \$200 subject to a \$25 set up charge.

Window signs and full color sign orders under \$200 subject to a \$50 set up charge

Custom Colors \$60.00 each (Metallic colors are \$120 each)

Window signs will accept paper inserts. Paper inserts are not included. The back plate of window signs is 1/8" black acrylic.

#### **Production Times:**

(1-25 Signs) 7-10 Working Days (26-100 Signs) 10-15 Working Days (101 + Signs) 15 - 20 Working Days If you have a deadline, we will quote the job based on your deadline. Rush fees start at 25%. Production begins after we receive approved art files & 50% deposit.

#### **Options:**

Add \$2.00 each sign for us to create art files from your sign schedule. Add \$5.00 each .040 brushed aluminum decorative bar mounted to sign.

Prices subject to change. Shipping cost and installation are not included.

#### Standard Laminates



Brushed Aluminum



Cherry 7924K-07



Wilsonart Fusion Maple 7909-60

Wilsonart Shaker Cherry 7935K-07





Corner	stone

# Standard Acrylic ADA sign colors.




3X1-823	3X1-603	3X1-701	3X1-905	3X1-901	3X1-902	3X1-921	3X1-903	3X1-509	3X1-507
CANYON	ORANGE	YELLOW	GRASS GREEN	BRIGHT GREEN	PINE GREEN	TEAL	BLACK FOREST	<b>FBAHAMA BLUE</b>	MAUI BLUE
PMS 492C	PMS 1595	PMS 109	PMS 7723	PMS 347C	PMS 3292C	PMS 323C	PMS 417C	PMS 7474C	PMS 659C
MP 04631	MP 13189	MP 14004	MP 14282	MP 13552	MP 10503	MP 13399	MP 14164	MP 14688	MP 00894

						C-2, M-3, Y-9, K-3 Closest Pantone PMS WARM GRAY 1C		PMS 4685C CLOSEST MATCH PMS 2309C	
3X1-302	3X1-501	3X1-504	3X1-502	3X1-801	3X1-808	3X1-214	3X1-811	3X1-218	3X1-201
CHINA BLUE	BLUE /	AIRFORCE BLUE	MARINE BLUE	ANTIQUE IVORY	SAND	ASH	PARCHMENT	SANDALWOOD	OFF WHITE
PMS 431C	PMS 7692C	PMS 2767C	PMS 2965C	PMS 7506C	PMS 7604C	C-2, M-3, Y-9, K-3	PMS 7527C	PMS 2309C	N/A
MP 13795	MP 03547	MP 05080	MP 04979	MP 01451	MP 01551	MP 06966	MP 12818	MP 14688	MP 41734

3X1-204	3X1-305	3X1-306	3X1-595	3X1-301	3X1-308	3X1-214	3X1-811	3X1-831	3X1-805
BRIGHT WHITE	E LIGHT GRAY	PEARL GRAY	DRIFTWOOD	GRAY	SILVER GRAYC	HARCOAL GRA	CINDER	BEIGE	CANDLEWICK
N/A	PMS COOL GRAY 10	PMS COOL GRAY 4C	PMS 404C	PMS COOL GRAY 9C	PMS COOL GRAY 7C	PMS 425C	PMS 411C	PMS 7530C	PMS 7528C
MP N202SP	MP 02650	MP 00543	MP 05732	MP 15661	MP 14128	MP 04418	MP 06179	MP 07646	MP 11813



#### \*COLOR CONTAINS METAL FLAKE



Letter color and background color choices.

"MP" is the Matthews Paint color number.

The Pantone Color Number is for close reference only. Not an exact match to Pantone colors. We use Rowmark colored plastics for the raised letter colors.

We use Matthews Paint to paint the back of clear non-glare acrylic for the background colors. Custom colors that match Benjamin Moore, Sherwin Williams, or Pantone are available.